BD Nexiva

Closed IV Catheter System—Dual Port

Catheter

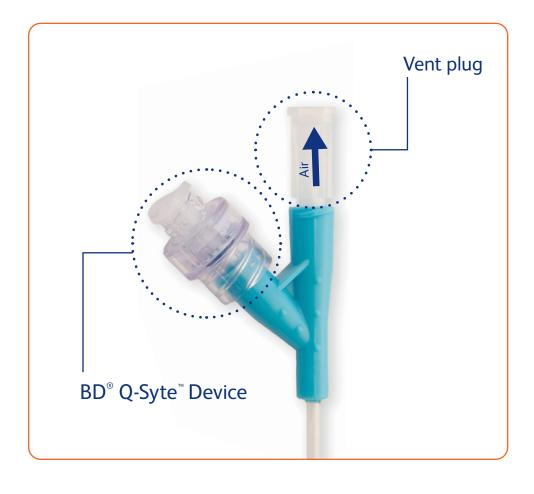
- + High-pressure extension set*
- + Stabilization platform
- + Access port 1
- + Access port 2







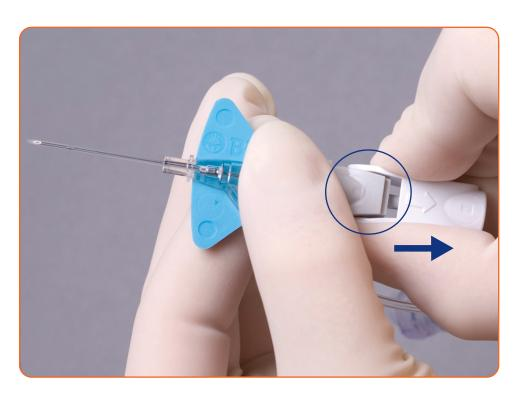




Secure connections

- Vent plug must remain in place during insertion for
 - Flashback
 - Blood containment
- BD Q-Syte[™] luer access split septum

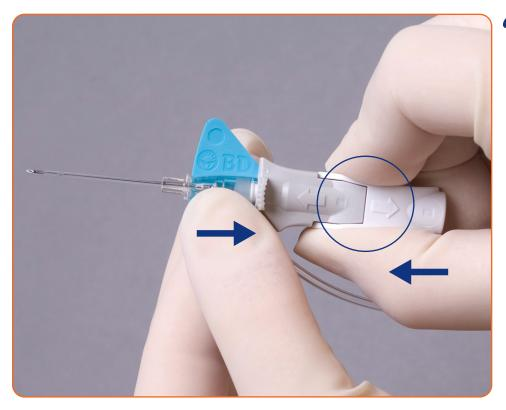




Release seal

- Loosens catheter for easier advancement
- Pull back ~ 1/8 inch





"Color to white everything tight"

 Push colored platform and white grip back together

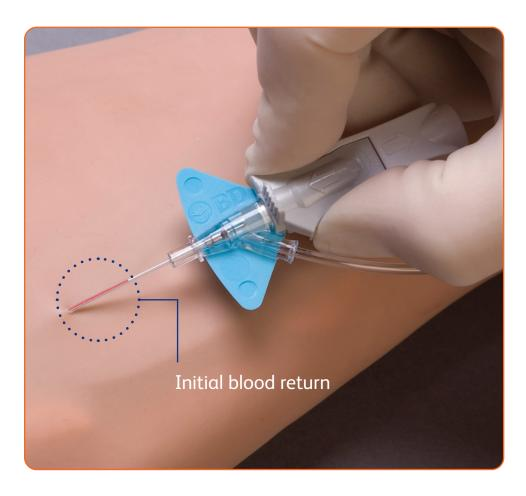


Keep it sharp





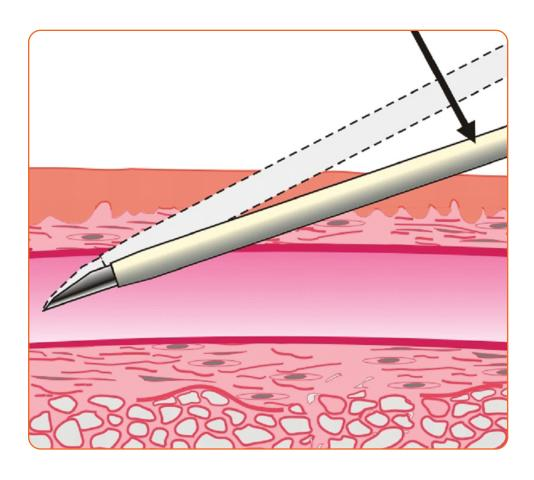




BD° Instaflash[™] Needle Technology

• Immediate blood return is seen along the catheter



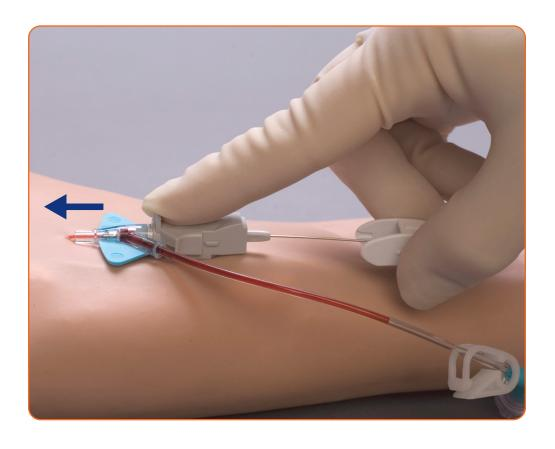


Lower and advance

 Lower and advance the entire catheter and needle unit slightly to ensure that the catheter tip is within the vessel



Forward first




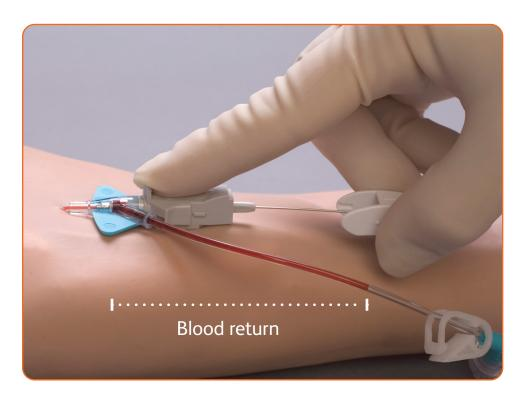
Pad to tab









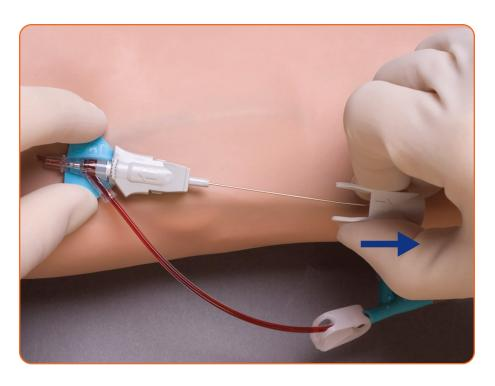


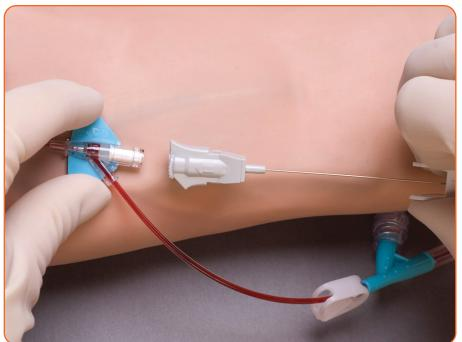
Secondary flash

- Blood return continues up the extension
- Continuous flow confirms the catheter tip is within the vessel lumen
- Quickens as needle is withdrawn

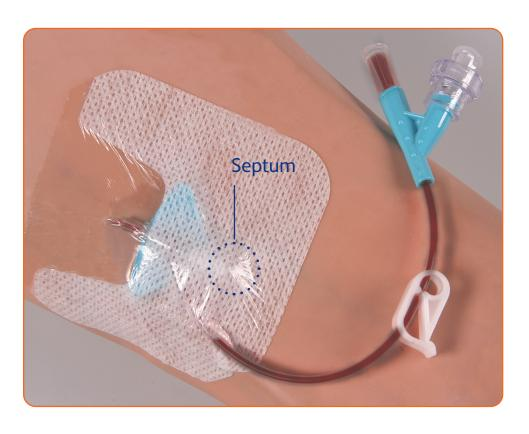


Stabilize catheter and remove needle



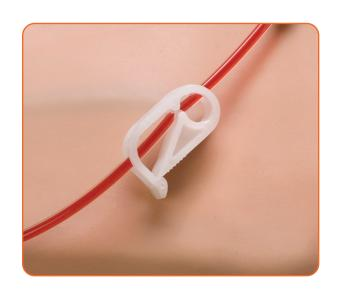






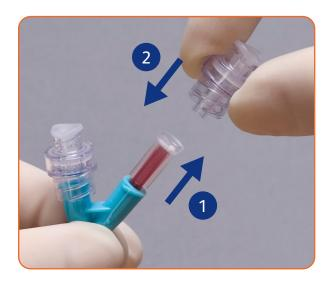
 Secure and apply the sterile dressing





Clamp and replace vent plug

- Clamp extension set
 - Prevents blood leakage
- Replace vent plug with Q-Syte[™] Device







Unclamp and flush

- Release the clamp to flush or infuse
- Complete securement of extension tubing
- Single lumen catheter
 - Compatible meds only





Disconnection:

- Clamp before disconnecting to minimize the reflux of blood
- Hold the Q-Syte[™] Device during disconnection and use a straight-off approach





BD, Sandy, UT 84070, U.S. 1.888.237.2762 bd.com/nexiva



